Appendix G Air Quality Monitoring Results

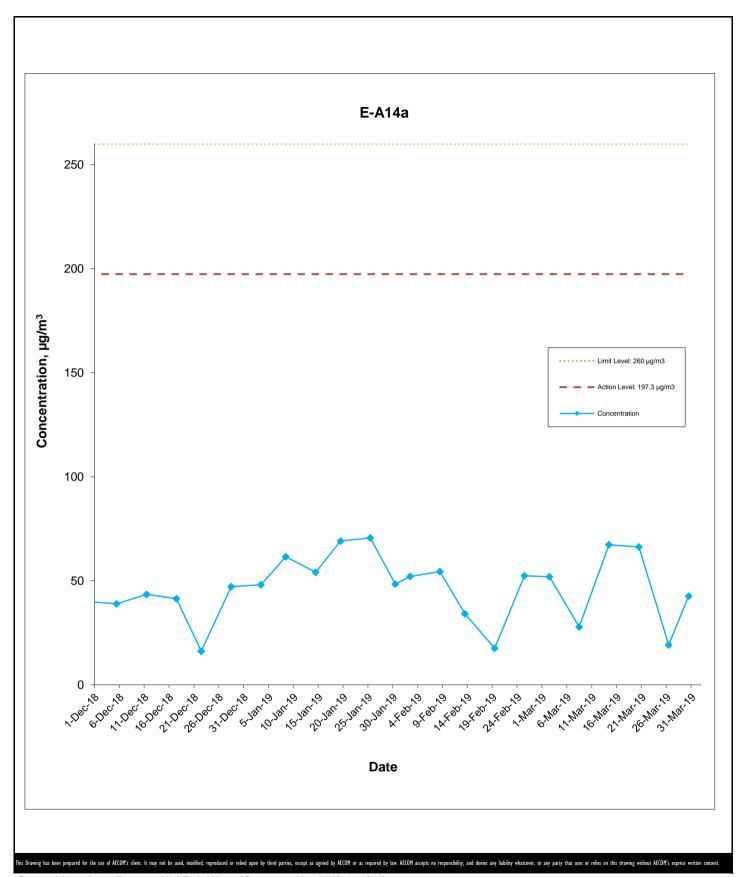
24-hour TSP Monitoring Results at Station E-A14a (Block B, Merit Industrial Centre)

	Weather	Air	Atmospheric	Flow R	ate (m³/min.)	Av. flow	Total vol.	Filter W	eight (g)	Particulate	Elapse	e Time	Sampling	Conc.
Date	Condition	Temp. (°C)	Pressure (hPa)	Initial	Final	(m³/min)	(m ³)	Initial	Final	weight(g)	Initial	Final	Time(hrs.)	(µg/m³)
2-Mar-19	Fine	21.5	1012.7	1.31	1.31	1.31	1892.2	2.6675	2.7657	0.0982	7746.32	7770.32	24.00	51.9
8-Mar-19	Sunny	16.5	1016.0	1.31	1.31	1.31	1892.2	2.6677	2.7203	0.0526	7770.32	7794.32	24.00	27.8
14-Mar-19	Sunny	20.4	1018.3	1.31	1.31	1.31	1892.2	2.6456	2.7729	0.1273	7794.32	7818.32	24.00	67.3
20-Mar-19	Fine	23.5	1013.0	1.31	1.31	1.31	1892.2	2.6802	2.8055	0.1253	7818.32	7842.32	24.00	66.2
26-Mar-19	Sunny	21.9	1018.5	1.31	1.31	1.31	1892.2	2.6565	2.6926	0.0361	7842.32	7866.32	24.00	19.1
30-Mar-19	Cloudy	23.1	1013.3	1.31	1.31	1.31	1892.2	2.6894	2.7700	0.0806	7866.32	7890.32	24.00	42.6
													Average	45.8
													Minimum	19.1
													Maximum	67.3

Appendix G Air Quality Monitoring Results

1-hour TSP Monitoring Results at Station E-A14a (Block B, Merit Industrial Centre)

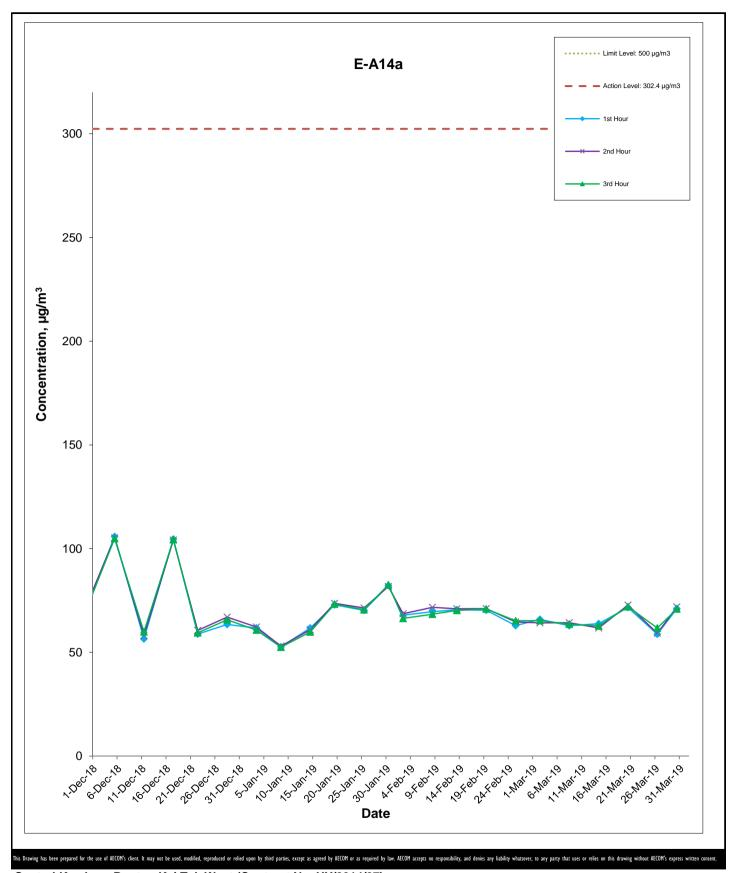
	Start		1st Hour	2nd Hour	3rd Hour
	Time	Weather	Conc.	Conc.	Conc.
Date	(hh:mm)	Condition	(µg/m³)	(µg/m³)	(µg/m³)
2-Mar-19	13:15	Sunny	65.9	64.2	65.3
8-Mar-19	13:30	Rainy	62.8	64.3	63.6
14-Mar-19	11:35	Fine	63.8	61.7	62.7
20-Mar-19	14:10	Fine	71.6	72.8	72.0
26-Mar-19	11:00	Sunny	58.7	59.2	61.7
30-Mar-19	13:25	Cloudy	71.1	71.9	70.9
				Average	65.8
				Min	58.7
				Max	72.8



Central Kowloon Route - Kai Tak West (Contract No. HY/2014/07)



Date: April 2019 Appendix G

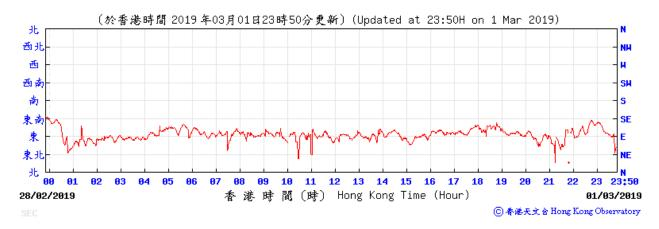


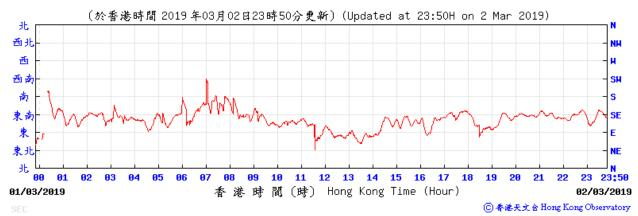
Central Kowloon Route - Kai Tak West (Contract No. HY/2014/07)

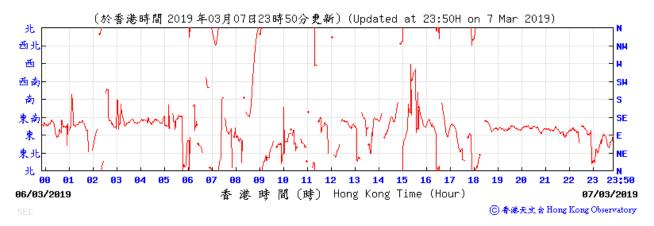


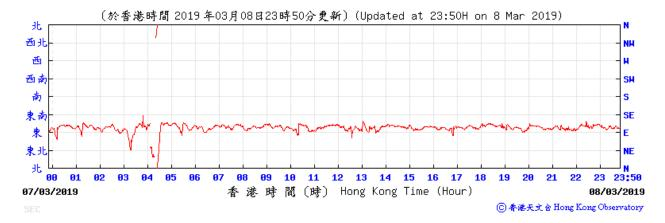
Date: April 2019 Appendix G

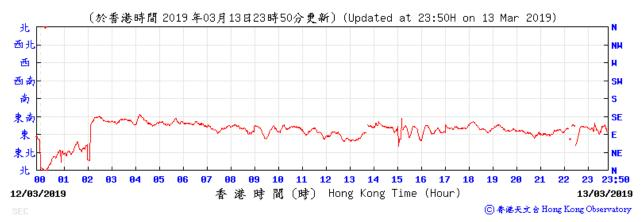
Data of Wind Direction Extracted from Kai Tak Wind Station of the Hong Kong Observatory

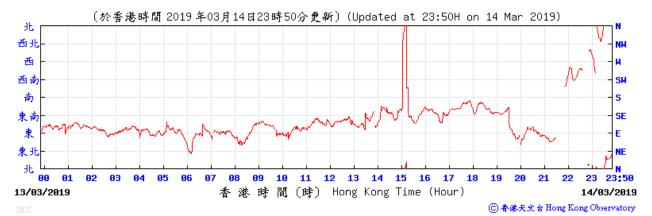


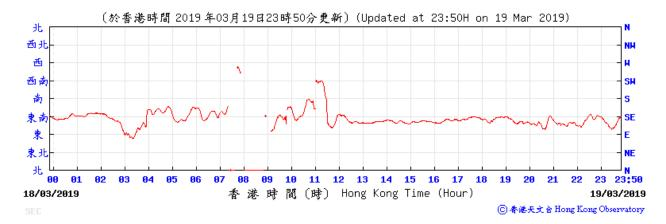


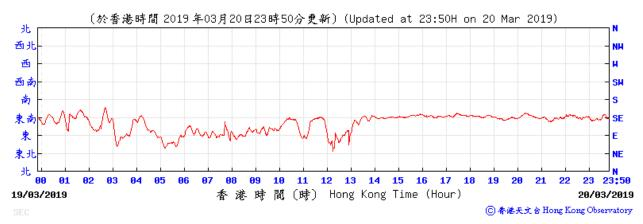




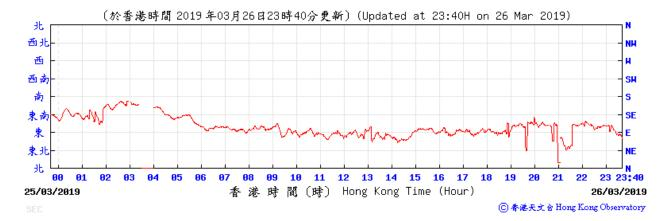


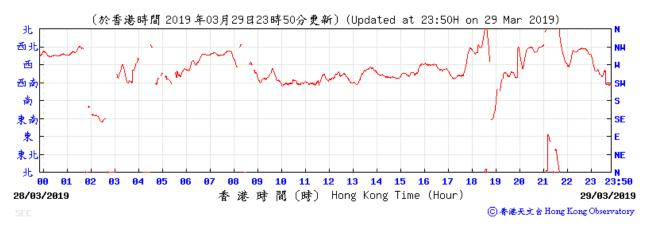














Data of Wind Speed Extracted from Kai Tak Wind Station of the Hong Kong Observatory





